C04347-2014

SECURITIES AND EXCHANGE COMMISSION SEC FORM 17-C

CURRENT REPORT UNDER SECTION 17 OF THE SECURITIES REGULATION CODE AND SRC RULE 17.2(c) THEREUNDER

1. Date of Report (Date of earliest event reported)

Aug 11, 2014

2. SEC Identification Number

31171

3. BIR Tax Identification No.

000-168-801

4. Exact name of issuer as specified in its charter

PETRON CORPORATION

5. Province, country or other jurisdiction of incorporation

Philippines

6. Industry Classification Code(SEC Use Only)

7. Address of principal office

San Miguel Head Office Complex, 40 San Miguel Avenue, Mandaluyong City Postal Code 1550

8. Issuer's telephone number, including area code

(63 2) 886-3888, 884-9200

9. Former name or former address, if changed since last report

N/A

10. Securities registered pursuant to Sections 8 and 12 of the SRC or Sections 4 and 8 of the RSA

Title of Each Class	Number of Shares of Common Stock Outstanding and Amount of Debt Outstanding
Common	9,375,104,497
Preferred	100,000,000

11. Indicate the item numbers reported herein

Item 9.

The Exchange does not warrant and holds no responsibility for the veracity of the facts and representations contained in all corporate disclosures, including financial reports. All data contained herein are prepared and submitted by the disclosing party to the Exchange, and are disseminated solely for purposes of information. Any questions on the data contained herein should be addressed directly to the Corporate Information Officer of the disclosing party.



Petron Corporation PCOR

PSE Disclosure Form 4-30 - Material Information/Transactions References: SRC Rule 17 (SEC Form 17-C) and Sections 4.1 and 4.4 of the Revised Disclosure Rules

Subject of the Disclosure

Investors' Briefing for the 2014 First Semester Results of San Miguel Group.

Background/Description of the Disclosure

Materials for the Investors' Briefing for the 2014 First Semester Results of San Miguel Group

Other Relevant Information

Please see attached letter dated August 11, 2014.

Joel Angelo Cruz	
Vice President - General Counsel and Corp. Sec.	



August 11, 2014

PHILIPPINE STOCK EXCHANGE, INC.

Disclosure Department 3rd Floor, Philippine Stock Exchange Center Ayala Triangle, Ayala Avenue Makati City

Attention: Ms. Janet A. Encarnacion

Head, Disclosure Department

Subject: <u>SMC Investors' Briefing for the 2014 First Semester Results</u>

Gentlemen:

We are forwarding the materials that were distributed to the attendees at the Investors' Briefing of San Miguel Corporation ("SMC") this afternoon. The Company is among the subsidiaries of SMC reported.

Very truly yours,

JOEL ANGELO C. CRUZ VP - General Counsel & Corporate Secretary












Investors' Briefing First Semester Results

August 11, 2014



SMC Consolidated

In billion pesos	2014	2013	Change
Net Sales	404.7	358.0	13%
Income from Operations	32.9	28.9	14%
Net income before non- controlling interest	18.4	3.0	523%
Net Income attributable to the equity holders of the parent company	12.0	(2.4)	601%
EBITDA	45.3	40.9	11%




San Miguel Brewery Inc.

In million pesos	2014	2013	Change
Net Sales	37,732	36,811	3%
Income from Operations	10,256	10,683	-4%
Volume (mil cases)	101.9	101.1	1%



Ginebra San Miguel Inc.

In million pesos	2014	2013	Change
Net Sales	6,895	6,051	14%
Income from Operations	70	(811)	109%
Volume (mil cases)	9.8	9.1	7%



San Miguel Pure Foods Co. Inc.

In million pesos	2014	2013	Change
Net Sales	49,176	47,081	4%
Income from Operations	2,697	2,399	12%

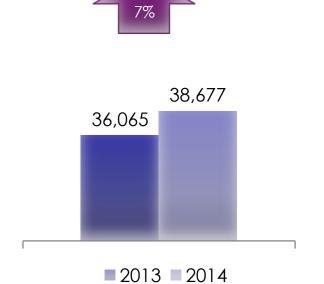
San Miguel Pure Foods Co. Inc.

AGRO & MILLING BUSINESSES

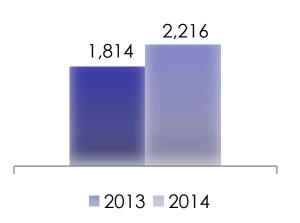
Revenues

(Feeds, Poultry and Fresh Meats and Flour)
For period ending June 2014

In million Pesos








San Miguel Pure Foods Co. Inc.

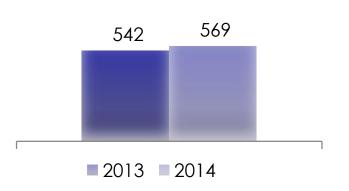
BRANDED VALUE-ADDED BUSINESSES

(Processed Meats, Dairy and Coffee)
For period ending June 2014

In million Pesos









San Miguel Yamamura Packaging Corp.

In million pesos	2014	2013	Change
Net Sales	11,514	11,478	0%
Income from Operations	1,014	942	8%



SMC Global Power

In million pesos	2014	2013	Change
Net Sales	43,760	37,604	16%
Income from Operations	14,932	11,012	36%
Offtake Volume ('000 GWh)	8.8	8.4	5%



Petron Corp.

In million pesos	2014	2013	Change
Net Sales	258,230	218,781	18%
Income from Operations	5,866	4,303	36%
Volume (kbd)	43,138	39,792	8%



Petron Corp.

RMP2

Pre-commissioning and testing activities under-way



Petron Corp.

Service Station
Network and
Upgrade

Philippines

-2,200
total # of stations

Malaysia

10
new stations



TPLEX

- Section 1 49 kms Tarlac to Carmen, Pangasinan fully operational
- Section 2 14 km from Carmen to Urdaneta, Pangasinan construction underway with target completion by end 2014



A3 01 JUNE 2014

SLEX and Skyway 1 and 2

- RFID Project:
 - 61 out of 256 total toll lanes migrated to RFID system



STAR Tollways

- Completed asphalt overlay of 22.16 km stretch from Sto. Tomas to Lipa City
- Completed 19 of 19.74 km of additional two-lane concrete pavement from Lipa City to Batangas City




NAIA Expressway

Status

• Ramps being constructed

• Ongoing works in 7 out of 17 ramps



Skyway Stage 3

- Advance works underway
- Completed 72 out of 80 bored piles and 15 out of 20 columns as part of advance work



Boracay Airport

- Sub-base preparation works for 800 of 850 meters runway extension ongoing
- Engineering design for the passenger terminal being worked out

Financial Position

As of June 30, 2014

Total Assets:

P1,174B

Current Ratio:

1.58x

Cash:

P200B

Debt-to-Equity:

2.04x

Interest-Bearing
Debt:


P443B

Interest-Bearing-Debt-to-Equity:

P1.15x

Net-Debt-to-EBITDA:

2.78x



Thank you.

Visit our websites:

San Miguel Corporation www.sanmiguel.com.ph

San Miguel Brewery Inc.

www.sanmiguelbrewery.com.ph

Ginebra San Miguel Inc.

www.ginebrasanmiguel.com

San Miguel Pure Foods Co. Inc.

www.sanmiguelpurefoods.com

Petron Corporation

www.petron.com

Contact us:

SMC Investor Relations +632 632 3752 +632 632 3422

