SECURITIES AND EXCHANGE COMMISSION SEC FORM 17-C

CURRENT REPORT UNDER SECTION 17 OF THE SECURITIES REGULATION CODE AND SRC RULE 17.2(c) THEREUNDER

1. Date of Report (Date of earliest event reported)

May 10, 2018

2. SEC Identification Number

31171

3. BIR Tax Identification No.

000-168-801

4. Exact name of issuer as specified in its charter

PETRON CORPORATION

5. Province, country or other jurisdiction of incorporation Philippines

- 6. Industry Classification Code(SEC Use Only)
- 7. Address of principal office

San Miguel Head Office Complex, 40 San Miguel Avenue, Mandaluyong City Postal Code

1550

8. Issuer's telephone number, including area code

(63 2) 886-3888, 884-9200

9. Former name or former address, if changed since last report

N/A

10. Securities registered pursuant to Sections 8 and 12 of the SRC or Sections 4 and 8 of the RSA

Title of Each Class	Number of Shares of Common Stock Outstanding and Amount of Debt Outstanding
COMMON (PCOR)	9,375,104,497
PREFERRED SERIES 2A BONDS (PRF2A)	7,122,320
PREFERRED SERIES 2B BONDS (PRF2B)	2,877,680
PCOR SERIES A BONDS DUE 2021 (IN MIL PESO)	13,000
PCOR SERIES B BONDS DUE 2023 (IN MIL PESO)	7,000
TOTAL DEBT AS OF MAR 31, 2018 (IN MIL PESO-CONSO)	246,856

11. Indicate the item numbers reported hereinItem 9

The Exchange does not warrant and holds no responsibility for the veracity of the facts and representations contained in all corporate disclosures, including financial reports. All data contained herein are prepared and submitted by the disclosing party to the Exchange, and are disseminated solely for purposes of information. Any questions on the data contained herein should be addressed directly to the Corporate Information Officer of the disclosing party.



Petron Corporation PCOR

PSE Disclosure Form 4-30 - Material Information/Transactions
References: SRC Rule 17 (SEC Form 17-C) and
Sections 4.1 and 4.4 of the Revised Disclosure Rules

Subject of the Disclosure

Materials for the Investors' Briefing for 2018 First Quarter Results of San Miguel Group.

Background/Description of the Disclosure

Materials for the Investors' Briefing for 2018 First Quarter Results of San Miguel Group.

Other Relevant Information

Please see attached letter dated May 10, 2018.

Filed on behalf by:

Name	Jhoanna Jasmine Javier-Elacio
Designation	Legal Manager and Assistant Corporate Secretary



May 10, 2018

PHILIPPINE STOCK EXCHANGE, INC.

Disclosure Department 6th Floor, PSE Tower 28th Street corner 5th Avenue Bonifacio Global City Taguig City

Attention: Mr. Jose Valeriano B. Zuño III

OIC, Head, Disclosure Department

PHILIPPINE DEALING & EXCHANGE CORP.

37th Floor, Tower 1, The Enterprise Center 6766 Ayala Avenue cor. Paseo de Roxas Makati City

Attention: Ms. Kathleen Anne F. Famadico

OIC – Issuer Compliance and Disclosure Department

Subject: SMC Investors' Briefing for 2018 First Quarter Results

Gentlemen:

We are forwarding the materials that were distributed to the attendees at the Investors' Briefing of San Miguel Corporation ("SMC") this afternoon. The Company is among the subsidiaries of SMC reported.

Very truly yours,

JOEL ANGELO C. CRUZ VP - General Counsel & Corporate Secretary

Jams



INVESTORS' BRIEFING

2018 FIRST QUARTER RESULTS

May 10, 2018











SAN MIGUEL CORPORATION FIRST QUARTER 2018

IN MILLION PESOS	1Q2018	1Q2017	CHANGE
Net Sales	234,347	195,762	20%
Income from Operations	32,687	27,513	19%
Net Income	15,609	13,828	13%
Recurring Net Income	19,364	14,832	31%
EBITDA	41,462	<i>35,45</i> 8	17%





SAN MIGUEL BREWERY INC.

FIRST QUARTER 2018

IN MILLION PESOS	1Q2018	1Q2017	CHANGE
Net Sales	29,814	25,364	18%
Income from Operations	8,313	6,677	25%
Net Income	5,672	4,491	26%





GINEBRA SAN MIGUEL INC. FIRST QUARTER 2018

IN MILLION PESOS	1Q2018	1Q2017	CHANGE
Net Sales	6,359	5,136	24%
Income from Operations	478	303	58%
Net Income	255	129	97%





IN MILLION PESOS	1Q2018	1Q2017	CHANGE
Net Sales	29,824	26,661	12%
Income from Operations	2,161	2,069	4%
Net Income	1,361	1,465	-7%



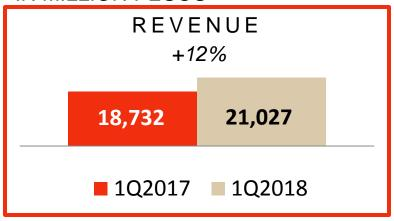


SAN MIGUEL FOOD AND BEVERAGE, INC.

FIRST QUARTER 2018

Poultry & Fresh Meats and Feeds

IN MILLION PESOS













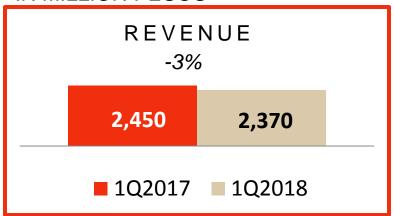


SAN MIGUEL FOOD AND BEVERAGE, INC.

FIRST QUARTER 2018

Flour Milling

IN MILLION PESOS





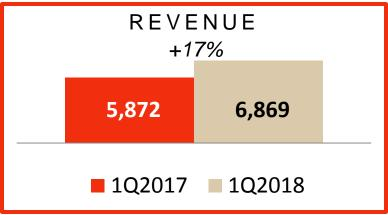






Branded Value-Added

IN MILLION PESOS













New product placements





















'Wet market dressing'







SAN MIGUEL FOOD AND BEVERAGE, INC.

FIRST QUARTER 2018
Expansion plans







SAN MIGUEL PACKAGING GROUP SAN MIGUEL YAMAMURA PACKAGING CORPORATION FIRST QUARTER 2018

IN MILLION PESOS	1Q2018	1Q2017	CHANGE
Net Sales	8,557	6,839	25%
Income from Operations	794	632	26%



SMC GLOBAL POWER HOLDINGS CORP. SMC GLOBAL POWER FIRST QUARTER 2018

IN MILLION PESOS	1Q2018	1Q2017	CHANGE
Net Sales	24,661	19,353	27%
Income from Operations	7,991	6,040	32%





PETRON CORP. FIRST QUARTER 2018

IN MILLION PESOS	1Q2018	1Q2017	CHANGE
Net Sales	129,112	106,412	21%
Income from Operations	8,796	8,858	-1%
Net Income	5,786	5,555	4%
Volume (in thousand barrels)	26,558	26,602	0%





SMC INFRASTRUCTURE

SMC INFRASTRUCTURE FIRST QUARTER 2018

IN MILLION PESOS	1Q2018	1Q2017	CHANGE
Net Sales	5,888	5,326	11%
Income from Operations	3,114	2,563	22%





SMC FINANCIAL POSITION SAN MIGUEL CORPORATION

IN BILLION PESOS	As of March 2018	As of December 2017
Total Assets	1,581	1,380
Cash	237	206
Interest-bearing Debt	<i>7</i> 21	<i>54</i> 9
Current Ratio	1.37x	1.40x
Total Liabilities to Equity Ratio	2.25x	1.93x
Interest-bearing Debt to Equity Ratio	1.48x	1.17x
Net-Debt-to-EBITDA	2.68x	1.83x



THANK YOU.

VISIT OUR WEBSITES

San Miguel Corporation

San Miguel Brewery Inc.

Ginebra San Miguel Inc.

San Miguel Food and Beverage, Inc.

Petron Corporation

SMC Global Power Holdings Corp.

- www.sanmiguel.com.ph

- www.sanmiguelbrewery.com.ph

- www.ginebrasanmiguel.com

- www.sanmiguelpurefoods.com

- www.petron.com

- www.smcglobalpower.com.ph

CONTACT US

SMC Investor Relations +6

+632 632 3752 +632 632 3422











