SECURITIES AND EXCHANGE COMMISSION SEC FORM 17-C

CURRENT REPORT UNDER SECTION 17 OF THE SECURITIES REGULATION CODE AND SRC RULE 17.2(c) THEREUNDER

1. Date of Report (Date of earliest event reported)

Mar 15, 2018

2. SEC Identification Number

31171

3. BIR Tax Identification No.

000-168-801

4. Exact name of issuer as specified in its charter

PETRON CORPORATION

5. Province, country or other jurisdiction of incorporation Philippines

- 6. Industry Classification Code(SEC Use Only)
- 7. Address of principal office

San Miguel Head Office Complex, 40 San Miguel Avenue, Mandaluyong City Postal Code

1550

8. Issuer's telephone number, including area code

(63 2) 886-3888, 884-9200

9. Former name or former address, if changed since last report

N/A

10. Securities registered pursuant to Sections 8 and 12 of the SRC or Sections 4 and 8 of the RSA

Title of Each Class	Number of Shares of Common Stock Outstanding and Amount of Debt Outstanding
COMMON (PCOR)	9,375,104,497
PREFERRED SERIES 2A (PRF2A)	7,122,320
PREFERRED SERIES 2B (PRF2B)	2,877,680
PCOR SERIES A BONDS DUE 2021 (IN MIL PESO)	13,000
PCOR SERIES B BONDS DUE 2023 (IN MIL PESO)	7,000
TOTAL DEBT AS OF DEC 31, 2017 (IN MIL PESO-CONSO)	238,411

11. Indicate the item numbers reported hereinItem 9

The Exchange does not warrant and holds no responsibility for the veracity of the facts and representations contained in all corporate disclosures, including financial reports. All data contained herein are prepared and submitted by the disclosing party to the Exchange, and are disseminated solely for purposes of information. Any questions on the data contained herein should be addressed directly to the Corporate Information Officer of the disclosing party.



Petron Corporation PCOR

PSE Disclosure Form 4-30 - Material Information/Transactions
References: SRC Rule 17 (SEC Form 17-C) and
Sections 4.1 and 4.4 of the Revised Disclosure Rules

Subject of the Disclosure

Materials for the Investors' Briefing for 2017 Total Year Results of San Miguel Group.

Background/Description of the Disclosure

Materials for the Investors' Briefing for 2017 Total Year Results of San Miguel Group.

Other Relevant Information

Please see attached letter dated March 15, 2018.

Filed on behalf by:

	Name	Jhoanna Jasmine Javier-Elacio
	Designation	Legal Manager and Assistant Corporate Secretary
П		



March 15, 2018

PHILIPPINE STOCK EXCHANGE, INC.

Disclosure Department 6th Floor, PSE Tower 28th Street corner 5th Avenue Bonifacio Global City Taguig City

Attention: Mr. Jose Valeriano B. Zuño III

OIC, Head, Disclosure Department

PHILIPPINE DEALING & EXCHANGE CORP.

37th Floor, Tower 1, The Enterprise Center 6766 Ayala Avenue cor. Paseo de Roxas Makati City

Attention: Ms. Erika Grace C. Alulod

Head – Issuer Compliance and Disclosure Department

Subject: SMC Investors' Briefing for 2017 Total Year Results

Gentlemen:

We are forwarding the materials that were distributed to the attendees at the Investors' Briefing of San Miguel Corporation ("SMC") this afternoon. The Company is among the subsidiaries of SMC reported.

Very truly yours,

JOEL ANGELO C. CRUZ VP - General Counsel & Corporate Secretary

Jams



INVESTORS' BRIEFING

2017 TOTAL YEAR RESULTS













SAN MIGUEL CORPORATION

Recent Developments

- SMC Global Power acquisition of the Masinloc Power plant
- SMC Global Power issuance of P20 billion Fixed Rate Peso Bonds
- Petron issuance of US\$500 million Senior Perpetual Capital Securities
- SMC issuance of P20 billion Fixed Rate Peso Bonds

SAN MIGUEL CORPORATION FULL-YEAR 2017

IN MILLION PESOS	2017	2016	CHANGE
Net Sales	826,086	685,314	21%
Income from Operations	111,042	99,654	11%
Income from continuing operations	54,814	40,422	36%
Recurring Net Income*	54,654	49,350	11%
EBITDA	147,342	130,875	13%

^{*} Excluding one-off gain and forex translation

SAN MIGUEL BREWERY INC. FULL-YEAR 2017

IN MILLION PESOS	2017	2016	CHANGE
Net Sales	113,255	97,160	17%
Income from Operations	31,161	27,188	15%
Net Income	20,711	17,658	17%

GINEBRA SAN MIGUEL INC. FULL-YEAR 2017

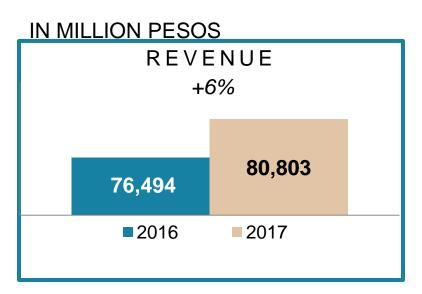
IN MILLION PESOS	2017	2016	CHANGE
Net Sales	20,892	18,572	12%
Income from Operations	1,397	978	43%
Net Income	602	361	67%

FULL-YEAR 2017

IN MILLION PESOS	2017	2016	CHANGE
Net Sales	117,449	111,586	5%
Income from Operations	9,926	8,931	11%
Net Income	6,906	5,976	16%

FULL-YEAR 2017

Agro-Industrial





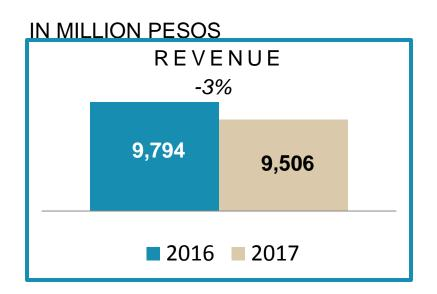






FULL-YEAR 2017

Milling

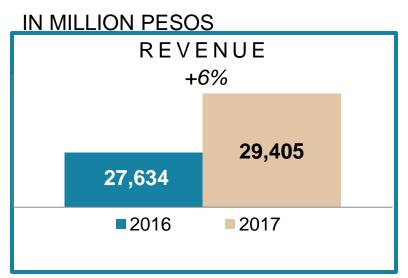






FULL-YEAR 2017

Branded Value-Added









New product launches



Expansion plans



SAN MIGUEL PACKAGING GROUP FULL-YEAR 2017

IN MILLION PESOS	2017	2016	CHANGE
Net Sales	32,099	27,386	17%
Income from Operations	2,994	2,584	16%

SMC GLOBAL POWER HOLDINGS CORP. FULL-YEAR 2017

IN MILLION PESOS	2017	2016	CHANGE
Net Sales	82,791	77,972	6%
Income from Operations	24,276	26,730	-9%
Income from Operations excluding Limay Co-gen*	24,276	23,464	3%



^{*} Limay Co-gen was sold to Petron in 2016



IN MILLION PESOS	2017	2016	CHANGE
Net Sales	434,624	343,840	26%
Income from Operations	27,638	23,797	16%
Net Income	14,087	10,822	30%
Volume (in thousand barrels)	107,760	105,702	2%



SMC INFRASTRUCTURE FULL-YEAR 2017

IN MILLION PESOS	2017	2016	CHANGE
Net Sales	22,497	19,866	13%
Income from Operations	10,440	9,849	6%





SMC FINANCIAL POSITION

IN BILLION PESOS	2017	2016
Total Assets	1,380	1,307
Cash	206	203
Interest-bearing Debt	549	518
Current Ratio	1.40x	1.26x
Total Liabilities to Equity Ratio	1.93x	1.99x
Interest-bearing Debt to Equity Ratio	1.17x	1.19x
Net-Debt-to-EBITDA	1.83x	1.91x



THANK YOU.

VISIT OUR WEBSITES

San Miguel Corporation

San Miguel Brewery Inc.

Ginebra San Miguel Inc.

San Miguel Pure Foods Co. Inc.

Petron Corporation

SMC Global Power Holdings Corp. -

- www.sanmiguel.com.ph

- www.sanmiguelbrewery.com.ph

- www.ginebrasanmiguel.com

- www.sanmiguelpurefoods.com

- www.petron.com

- www.smcglobalpower.com.ph

CONTACT US

SMC Investor Relations +632 632 3752

+632 632 3422









