SECURITIES AND EXCHANGE COMMISSION SEC FORM 17-C

CURRENT REPORT UNDER SECTION 17 OF THE SECURITIES REGULATION CODE AND SRC RULE 17.2(c) THEREUNDER

1. Date of Report (Date of earliest event reported)

Nov 10, 2017

2. SEC Identification Number

31171

3. BIR Tax Identification No.

000-168-801

4. Exact name of issuer as specified in its charter

PETRON CORPORATION

5. Province, country or other jurisdiction of incorporation Philippines

- 6. Industry Classification Code(SEC Use Only)
- 7. Address of principal office

San Miguel Head Office Complex, 40 San Miguel Avenue, Mandaluyong City Postal Code

1550

8. Issuer's telephone number, including area code

(63 2) 886-3888, 884-9200

9. Former name or former address, if changed since last report

N/A

10. Securities registered pursuant to Sections 8 and 12 of the SRC or Sections 4 and 8 of the RSA

Title of Each Class	Number of Shares of Common Stock Outstanding and Amount of Debt Outstanding
COMMON (PCOR)	9,375,104,497
PREFERRED SERIES 2A (PRF2A)	7,122,320
PREFERRED SERIES 2B (PRF2B)	2,877,680
PCOR SERIES A BONDS DUE 2021 (IN MIL PESO)	13,000
PCOR SERIES B BONDS DUE 2023 (IN MIL PESO)	7,000
TOTAL DEBT AS OF SEPT 30, 2017 (IN MIL PESO-CONSO)	226,694

11. Indicate the item numbers reported hereinItem 9

The Exchange does not warrant and holds no responsibility for the veracity of the facts and representations contained in all corporate disclosures, including financial reports. All data contained herein are prepared and submitted by the disclosing party to the Exchange, and are disseminated solely for purposes of information. Any questions on the data contained herein should be addressed directly to the Corporate Information Officer of the disclosing party.



Petron Corporation PCOR

PSE Disclosure Form 4-30 - Material Information/Transactions
References: SRC Rule 17 (SEC Form 17-C) and
Sections 4.1 and 4.4 of the Revised Disclosure Rules

Subject of the Disclosure

Materials for the Investors' Briefing for 2017 September YTD Results of San Miguel Group.

Background/Description of the Disclosure

Materials for the Investors' Briefing for 2017 September YTD Results of San Miguel Group.

Other Relevant Information

Please see attached letter dated November 10, 2017.

Filed on behalf by:

l	Name	Jhoanna Jasmine Javier-Elacio
l	Designation	Legal Manager and Assistant Corporate Secretary
П		



November 10, 2017

PHILIPPINE STOCK EXCHANGE, INC.

Disclosure Department 3rd Floor, Philippine Stock Exchange Center Ayala Triangle, Ayala Avenue Makati City

Attention: Mr. Jose Valeriano B. Zuño III

OIC, Head, Disclosure Department

PHILIPPINE DEALING & EXCHANGE CORP.

37th Floor, Tower 1, The Enterprise Center 6766 Ayala Avenue cor. Paseo de Roxas Makati City

Attention: Ms. Vina Vanessa S. Salonga

Head – Issuer Compliance and Disclosure Department

Subject: SMC Investors' Briefing for 2017 September YTD Results

Gentlemen:

We are forwarding the materials that were distributed to the attendees at the Investors' Briefing of San Miguel Corporation ("SMC") this afternoon. The Company is among the subsidiaries of SMC reported.

Very truly yours,

JOEL ANGELO C. CRUZ VP - General Counsel & Corporate Secretary



INVESTORS' BRIEFING

2017 SEPTEMBER YTD RESULTS

10 November 2017





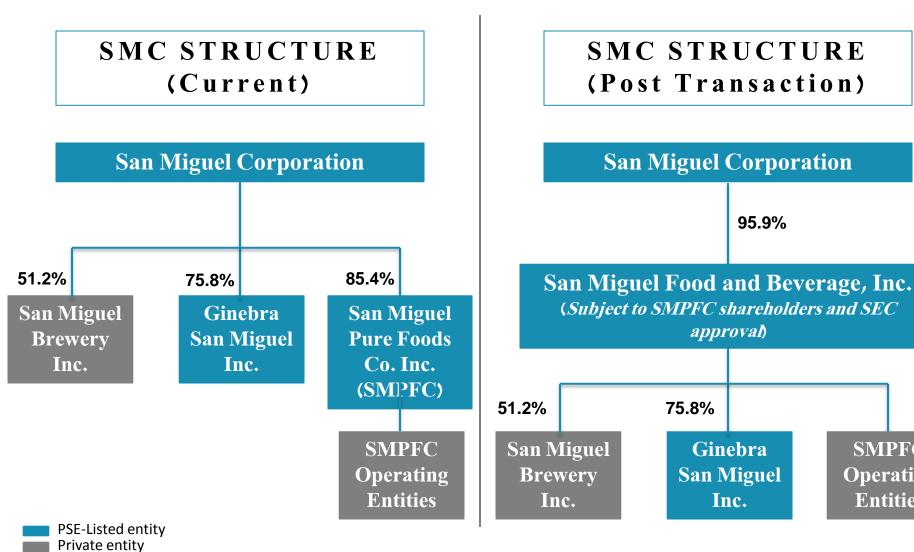








SAN MIGUEL CORPORATION





SMPFC

Operating

Entities

SAN MIGUEL CORPORATION SEPTEMBER-YTD 2017

IN MILLION PESOS	2017	2016	CHANGE
Net Sales	596,998	498,312	20%
Income from Operations	82,760	73,237	13%
Net Income	41,441	<i>4</i> 2,953	-4%
Recurring Net Income*	43,783	36,259	21%
EBITDA	108,786	96,272	13%

^{*} Excluding one-off gain and forex translation

SAN MIGUEL BREWERY INC. SEPTEMBER-YTD 2017

IN MILLION PESOS	2017	2016	CHANGE
Net Sales	80,656	69,298	16%
Income from Operations	21,408	18,714	14%
Net Income	14,394	12,204	18%

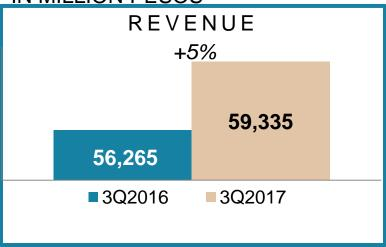
GINEBRA SAN MIGUEL INC.

IN MILLION PESOS	2017	2016	CHANGE
Net Sales	15,330	13,202	16%
Income from Operations	947	654	45%
Net Income	437	238	84%

IN MILLION PESOS	2017	2016	CHANGE
Net Sales	84,452	80,582	5%
Income from Operations	6,750	5,613	20%
Net Income	4,719	3,754	26%

Agro-Industrial

IN MILLION PESOS



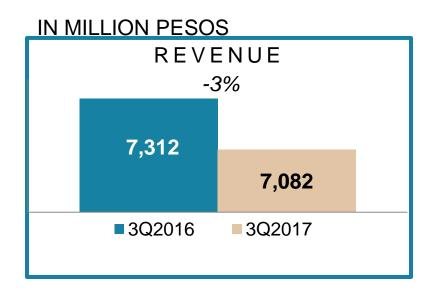








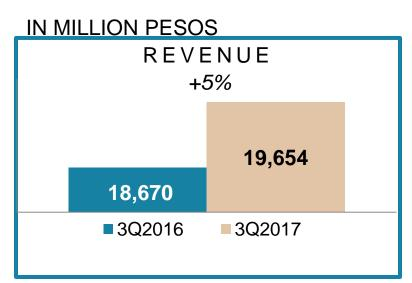
Milling







Branded Value-Added









New product launches



SAN MIGUEL PACKAGING GROUP

IN MILLION PESOS	2017	2016	CHANGE
Net Sales	22,360	19,748	13%
Income from Operations	2,162	1,919	13%

SMC GLOBAL POWER HOLDINGS CORP.

IN MILLION PESOS	2017	2016	CHANGE
Net Sales	62,117	60,700	2%
Income from Operations	19,668	22,838	-14%

GREENFIELD POWER PROJECTS

MALITA 2X150MW POWER PLANT



LIMAY 4X150MW POWER PLANT





IN MILLION PESOS	2017	2016	CHANGE
Net Sales	313,505	247,770	27%
Income from Operations	22,071	16,841	31%
Net Income	11,761	7,427	58%
Volume (in million barrels)	80,251	79,333	1%

SMC INFRASTRUCTURE SEPTEMBER-YTD 2017

IN MILLION PESOS	2017	2016	CHANGE
Net Sales	16,520	14,672	13%
Income from Operations	8,086	7,441	9%



BORACAY AIRPORT








SEPTEMBER-YTD 2017

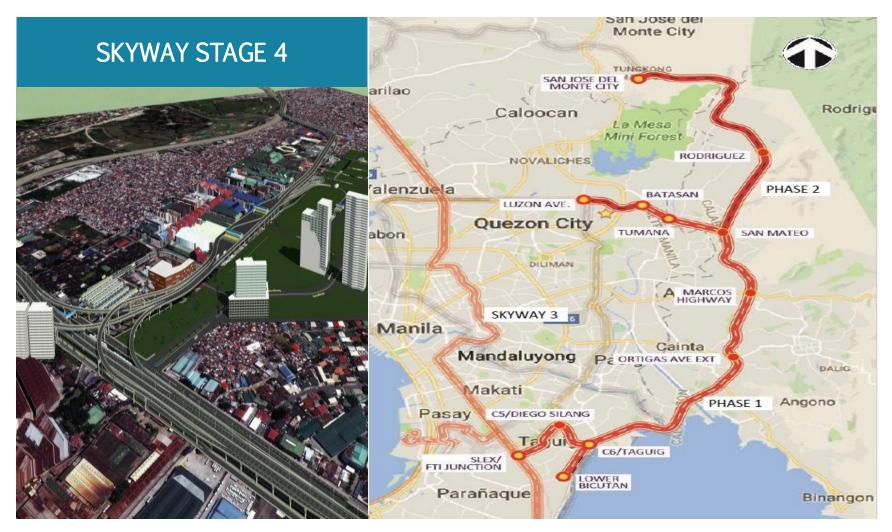
SKYWAY STAGE 3













SEPTEMBER-YTD 2017


TPLEX













SEPTEMBER-YTD 2017

BULACAN BULK WATER





SMC FINANCIAL POSITION

IN BILLION PESOS	As of September 2017	As of December 2016
Total Assets	1,350	1,307
Cash	212	203
Interest-bearing Debt	531	518
Current Ratio	1.31x	1.26x
Total Liabilities to Equity Ratio	1.93x	1.99x
Interest-bearing Debt to Equity Ratio	1.15x	1.19x
Net-Debt-to-EBITDA	1.64x	1.91x



THANK YOU.

VISIT OUR WEBSITES

San Miguel Corporation

San Miguel Brewery Inc.

Ginebra San Miguel Inc.

San Miguel Pure Foods Co. Inc.

Petron Corporation

SMC Global Power Holdings Corp. -

www.sanmiguel.com.ph

- www.sanmiguelbrewery.com.ph

- www.ginebrasanmiguel.com

- www.sanmiguelpurefoods.com

- www.petron.com

- www.smcglobalpower.com.ph

CONTACT US

SMC Investor Relations +632 632 3752

+632 632 3422









