#### SECURITIES AND EXCHANGE COMMISSION SEC FORM 17-C

#### **CURRENT REPORT UNDER SECTION 17** OF THE SECURITIES REGULATION CODE AND SRC RULE 17.2(c) THEREUNDER

1. Date of Report (Date of earliest event reported)

Aug 10, 2017

2. SEC Identification Number

31171

3. BIR Tax Identification No.

000-168-801

4. Exact name of issuer as specified in its charter

PETRON CORPORATION

5. Province, country or other jurisdiction of incorporation Philippines

- 6. Industry Classification Code(SEC Use Only)
- 7. Address of principal office

San Miguel Head Office Complex, 40 San Miguel Avenue, Mandaluyong City Postal Code

1550

8. Issuer's telephone number, including area code

(63 2) 886-3888, 884-9200

9. Former name or former address, if changed since last report

N/A

10. Securities registered pursuant to Sections 8 and 12 of the SRC or Sections 4 and 8 of the RSA

Title of Each Class	Number of Shares of Common Stock Outstanding and Amount of Debt Outstanding
COMMON (PCOR)	9,375,104,497
PREFERRED SERIES 2A (PRF2A)	7,122,320
PREFERRED SERIES 2B (PRF2B)	2,877,680
PCOR SERIES A BONDS DUE 2021 (IN MIL PESO)	13,000
PCOR SERIES B BONDS DUE 2023 (IN MIL PESO)	7,000
TOTAL DEBT AS OF JUNE 30, 2017 (IN MIL PESO-CONSO)	222,792

### 11. Indicate the item numbers reported hereinItem 9

The Exchange does not warrant and holds no responsibility for the veracity of the facts and representations contained in all corporate disclosures, including financial reports. All data contained herein are prepared and submitted by the disclosing party to the Exchange, and are disseminated solely for purposes of information. Any questions on the data contained herein should be addressed directly to the Corporate Information Officer of the disclosing party.



# Petron Corporation PCOR

PSE Disclosure Form 4-30 - Material Information/Transactions
References: SRC Rule 17 (SEC Form 17-C) and
Sections 4.1 and 4.4 of the Revised Disclosure Rules

#### **Subject of the Disclosure**

Materials for the Investors' Briefing for 2017 First Semester Results of San Miguel Group.

#### Background/Description of the Disclosure

Materials for the Investors' Briefing for 2017 First Semester Results of San Miguel Group.

#### **Other Relevant Information**

Please see attached letter dated August 10, 2017.

#### Filed on behalf by:

Name Jhoanna Jasmine Javier-Elacio		Jhoanna Jasmine Javier-Elacio
	Designation	Legal Manager and Assistant Corporate Secretary



#### August 10, 2017

#### PHILIPPINE STOCK EXCHANGE, INC.

Disclosure Department 3<sup>rd</sup> Floor, Philippine Stock Exchange Center Ayala Triangle, Ayala Avenue Makati City

Attention: Mr. Jose Valeriano B. Zuño III

OIC, Head, Disclosure Department

#### PHILIPPINE DEALING & EXCHANGE CORP.

37<sup>th</sup> Floor, Tower 1, The Enterprise Center 6766 Ayala Avenue cor. Paseo de Roxas Makati City

Attention: Ms. Vina Vanessa S. Salonga

Head – Issuer Compliance and Disclosure Department

Subject: <u>SMC Investors' Briefing for 2017 First Semester Results</u>

#### Gentlemen:

We are forwarding the materials that were distributed to the attendees at the Investors' Briefing of San Miguel Corporation ("SMC") this afternoon. The Company is among the subsidiaries of SMC reported.

Very truly yours,

JOEL ANGELO C. CRUZ VP - General Counsel & Corporate Secretary



# INVESTORS' BRIEFING

FIRST SEMESTER RESULTS
10 August 2017











# SAN MIGUEL CORPORATION

IN MILLION PESOS	1H2017	1H2016	CHANGE
Net Sales	393,405	329,168	20%
Income from Operations	53,443	48,753	10%
Net Income	26,093	35,281	-26%
Recurring Net Income*	27,603	22,836	21%
EBITDA	70,789	63,213**	12%

<sup>\*</sup> Excluding one-off gain and forex translation

<sup>\*\*</sup> Reflects adjustments made at year-end

# SAN MIGUEL BREWERY INC. FIRST SEMESTER 2017

IN MILLION PESOS	1H2017	1H2016	CHANGE
Net Sales	53,060	47,396	12%
Income from Operations	14,040	12,574	12%
Net Income	9,396	8,252	14%

# GINEBRA SAN MIGUEL INC.

IN MILLION PESOS	1H2017	1H2016	CHANGE
Net Sales	10,124	8,414	20%
Income from Operations	594	414	44%
Net Income	265	138	92%

IN MILLION PESOS	1H2017	1H2016	CHANGE
Net Sales	55,947	53,154	5%
Income from Operations	4,460	3,602	24%
Net Income	3,140	<i>2,4</i> 99	26%

#### **Agro-Industrial**



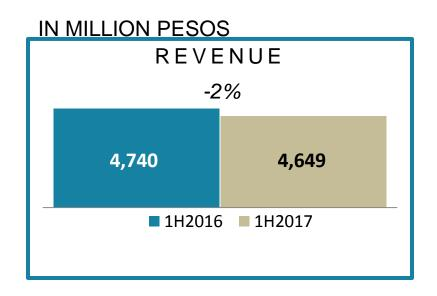








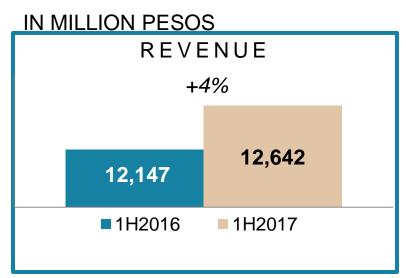
#### **Milling**







#### **Branded Value - Added**









# SAN MIGUEL PACKAGING GROUP

IN MILLION PESOS	1H2017	1H2016	CHANGE
Net Sales	14,028	13,511	4%
Income from Operations	1,404	1,331	6%

# SMC GLOBAL POWER HOLDINGS CORP. FIRST SEMESTER 2017

IN MILLION PESOS	1H2017	1H2016	CHANGE
Net Sales	40,697	41,072	-1%
Income from Operations	13,315	15,741	-15%

# GREENFIELD POWER PROJECTS

#### MALITA 2X150MW POWER PLANT



#### LIMAY 4X150MW POWER PLANT





IN MILLION PESOS	1H2017	1H2016	CHANGE
Net Sales	206,958	161,863	28%
Income from Operations	14,555	11,479	27%
Net Income	8,214	5,279	56%
Volume (in million barrels)	52,850	52,616	0%

# SMC INFRASTRUCTURE FIRST SEMESTER 2017

IN MILLION PESOS	1H2017	1H2016	CHANGE
Net Sales	10,895	9,779	11%
Income from Operations	5,245	5,035	4%



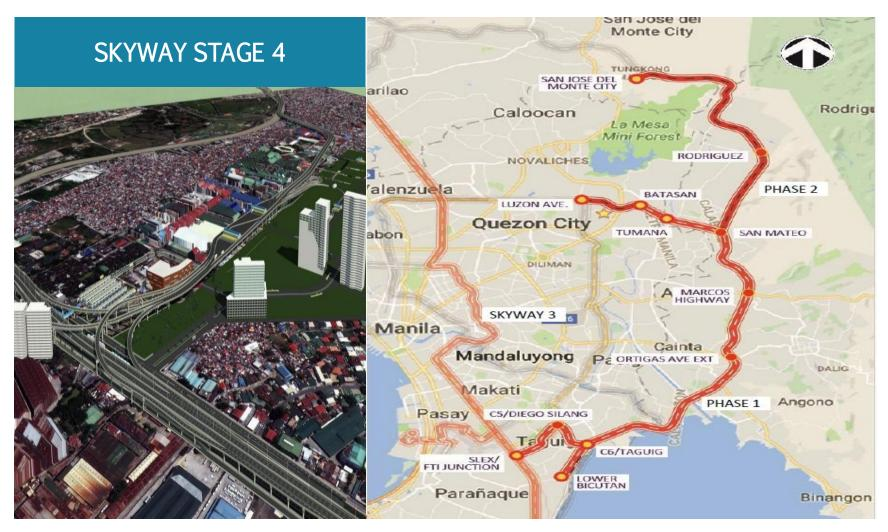
#### **BORACAY AIRPORT**



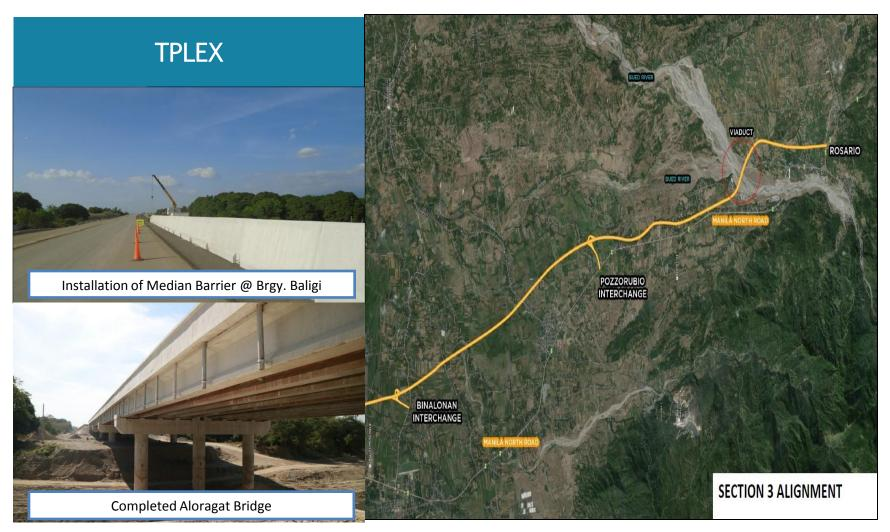























FIRST SEMESTER 2017

#### **BULACAN BULK WATER**





## **SMC FINANCIAL POSITION**

IN BILLION PESOS	As of June 2017	As of December 2016
Total Assets	1,350	1,307
Cash	239	203
Interest-bearing Debt	549	518
Current Ratio	1.34x	1.26x
Total Liabilities to Equity Ratio	1.99x	1.99x
Interest-bearing Debt to Equity Ratio	1.21x	1.19x
Net-Debt-to-EBITDA	1.64x	1.91x



# THANK YOU.

#### **VISIT OUR WEBSITES**

San Miguel Corporation

San Miguel Brewery Inc.

Ginebra San Miguel Inc.

San Miguel Pure Foods Co. Inc.

Petron Corporation

SMC Global Power Holdings Corp. -

www.sanmiguel.com.ph

- www.sanmiguelbrewery.com.ph

- www.ginebrasanmiguel.com

- www.sanmiguelpurefoods.com

- www.petron.com

- www.smcglobalpower.com.ph

#### **CONTACT US**

SMC Investor Relations +632 632 3752

+632 632 3422









