#### SECURITIES AND EXCHANGE COMMISSION SEC FORM 17-C

#### **CURRENT REPORT UNDER SECTION 17** OF THE SECURITIES REGULATION CODE AND SRC RULE 17.2(c) THEREUNDER

1. Date of Report (Date of earliest event reported)

May 10, 2017

2. SEC Identification Number

31171

3. BIR Tax Identification No.

000-168-801

4. Exact name of issuer as specified in its charter

PETRON CORPORATION

5. Province, country or other jurisdiction of incorporation Philippines

- 6. Industry Classification Code(SEC Use Only)
- 7. Address of principal office

San Miguel Head Office Complex, 40 San Miguel Avenue, Mandaluyong City Postal Code

1550

8. Issuer's telephone number, including area code

(63 2) 886-3888, 884-9260

9. Former name or former address, if changed since last report

N/A

10. Securities registered pursuant to Sections 8 and 12 of the SRC or Sections 4 and 8 of the RSA

Title of Each Class	Number of Shares of Common Stock Outstanding and Amount of Debt Outstanding
COMMON (PCOR)	9,375,104,497
PREFERRED SERIES 2A (PRF2A)	7,122,320
PREFERRED SERIES 2B (PRF2B)	2,877,680
PCOR SERIES A BONDS DUE 2021 (IN MIL PESO)	13,000
PCOR SERIES B BONS DUE 2023 (IN MIL PESO)	7,000
TOTAL DEBT AS OF DEC 31, 2016 (IN MIL PESO-CONSO)	230,073

### 11. Indicate the item numbers reported hereinItem 9

The Exchange does not warrant and holds no responsibility for the veracity of the facts and representations contained in all corporate disclosures, including financial reports. All data contained herein are prepared and submitted by the disclosing party to the Exchange, and are disseminated solely for purposes of information. Any questions on the data contained herein should be addressed directly to the Corporate Information Officer of the disclosing party.



# Petron Corporation PCOR

PSE Disclosure Form 4-30 - Material Information/Transactions
References: SRC Rule 17 (SEC Form 17-C) and
Sections 4.1 and 4.4 of the Revised Disclosure Rules

#### **Subject of the Disclosure**

Materials for the Investors' Briefing for 2017 First Quarter Results of San Miguel Group.

#### Background/Description of the Disclosure

Materials for the Investors' Briefing for 2017 First Quarter Results of San Miguel Group.

#### **Other Relevant Information**

Please see attached letter dated May 10, 2017.

#### Filed on behalf by:

Name Jhoanna Jasmine Javier-Elacio		Jhoanna Jasmine Javier-Elacio
l	Designation	Legal Manager and Assistant Corporate Secretary
П		



#### May 10, 2017

#### PHILIPPINE STOCK EXCHANGE, INC.

Disclosure Department 3<sup>rd</sup> Floor, Philippine Stock Exchange Center Ayala Triangle, Ayala Avenue Makati City

Attention: Mr. Jose Valeriano B. Zuño III

OIC, Head, Disclosure Department

#### PHILIPPINE DEALING & EXCHANGE CORP.

37<sup>th</sup> Floor, Tower 1, The Enterprise Center 6766 Ayala Avenue cor. Paseo de Roxas Makati City

Attention: Ms. Vina Vanessa S. Salonga

Head – Issuer Compliance and Disclosure Department

Subject: <u>SMC Investors' Briefing for 2017 First Quarter Results</u>

#### Gentlemen:

We are forwarding the materials that were distributed to the attendees at the Investors' Briefing of San Miguel Corporation ("SMC") this afternoon. The Company is among the subsidiaries of SMC reported.

Very truly yours,

JOEL ANGELO C. CRUZ VP - General Counsel & Corporate Secretary



# INVESTORS' BRIEFING











## SAN MIGUEL CORPORATION FIRST QUARTER 2017

IN MILLION PESOS	1Q2017	1Q2016	CHANGE
Net Sales	195,762	159,625	23%
Income from Operations	27,513	22,822	21%
Net Income	13,828	13,539	2%
Net Income excluding Forex	14,832	9,181	62%
EBITDA	35,458	31,473	13%

## SAN MIGUEL BREWERY INC. FIRST QUARTER 2017

IN MILLION PESOS	1Q2017	1Q2016	CHANGE
Net Sales	25,364	23,267	9%
Income from Operations	6,677	6,050	10%
Net Income	4,491	4,018	12%

### GINEBRA SAN MIGUEL INC. FIRST QUARTER 2017

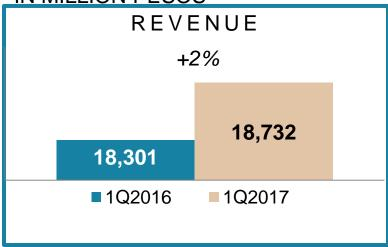
IN MILLION PESOS	1Q2017	1Q2016	CHANGE
Net Sales	5,136	3,934	31%
Income from Operations	303	188	61%
Net Income	129	54	138%

FIRST QUARTER 2017

IN MILLION PESOS	1Q2017	1Q2016	CHANGE
Net Sales	26,661	25,980	3%
Income from Operations	2,069	1,776	16%
Net Income	1,465	1,218	20%

### **Agro-Industrial**

#### IN MILLION PESOS



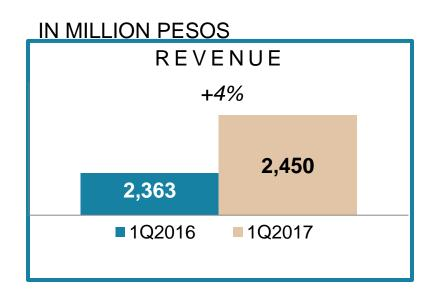








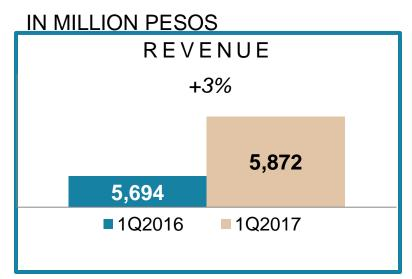
### **Milling**







### **Branded Value - Added**









### SAN MIGUEL PACKAGING GROUP FIRST QUARTER 2017

IN MILLION PESOS	1Q2017	1Q2016	CHANGE
Net Sales	6,839	6,503	5%
Income from Operations	632	597	6%

### SMC GLOBAL POWER HOLDINGS CORP. FIRST QUARTER 2017

IN MILLION PESOS	1Q2017	1Q2016	CHANGE
Net Sales	19,353	19,931	-3%
Income from Operations	6,040	7,310	-17%

# GREENFIELD POWER PROJECTS

### MALITA 2X150MW **POWER PLANT**



# GREENFIELD POWER PROJECTS

### LIMAY 4X150MW POWER PLANT





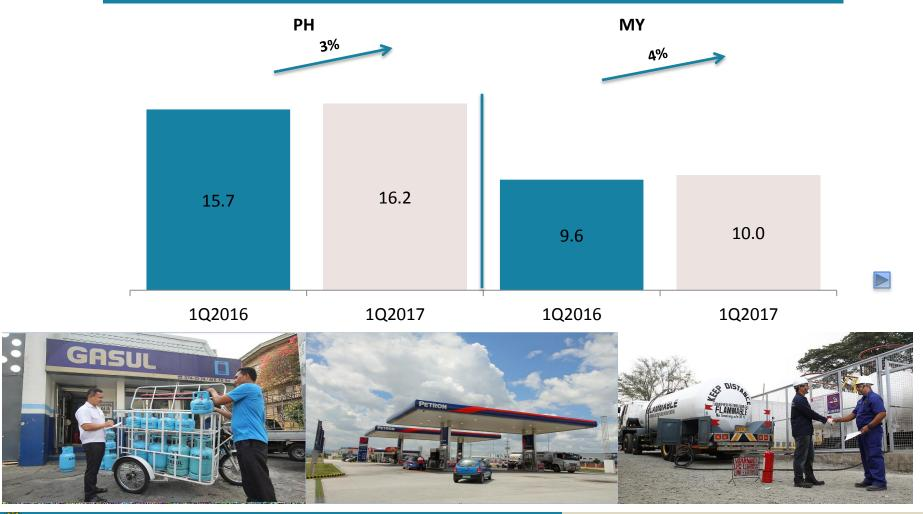


IN MILLION PESOS	1Q2017	1Q2016	CHANGE
Net Sales	106,412	76,857	38%
Income from Operations	8,858	5,764	54%
Net Income	5,555	2,758	101%
Volume (in million barrels)	26.2	25.3	3%



# PETRON CORP.

### SALES VOLUME PERFORMANCE (MM BARRELS)





IN MILLION PESOS	1Q2017	1Q2016	CHANGE
Net Sales	5,326	4,692	14%
Income from Operations	2,563	2,429	6%



#### NAIA EXPRESSWAY






### **BORACAY AIRPORT**





FIRST QUARTER 2017

#### **SKYWAY STAGE 3**





FIRST QUARTER 2017

### **TPLEX**





FIRST QUARTER 2017

#### MRT - 7





FIRST QUARTER 2017

#### **BULACAN BULK WATER**





## **SMC FINANCIAL POSITION**

IN BILLION PESOS	As of March 2017	As of December 2016
Total Assets	1,316	1,307
Cash	201	203
Interest-bearing Debt	520	518
Current Ratio	1.26x	1.26x
Total Liabilities to Equity Ratio	1.96x	1.99x
Interest-bearing Debt to Equity Ratio	1.17x	1.19x
Net-Debt-to-EBITDA	1.88x	1.91x



## THANK YOU.

#### **VISIT OUR WEBSITES**

San Miguel Corporation

San Miguel Brewery Inc.

Ginebra San Miguel Inc.

San Miguel Pure Foods Co. Inc.

Petron Corporation

SMC Global Power Holdings Corp. -

- www.sanmiguel.com.ph

- www.sanmiguelbrewery.com.ph

- www.ginebrasanmiguel.com

- www.sanmiguelpurefoods.com

www.petron.com

- www.smcglobalpower.com.ph

#### **CONTACT US**

SMC Investor Relations +632 632 3752

+632 632 3422









