SECURITIES AND EXCHANGE COMMISSION SEC FORM 17-C

CURRENT REPORT UNDER SECTION 17 OF THE SECURITIES REGULATION CODE AND SRC RULE 17.2(c) THEREUNDER

1. Date of Report (Date of earliest event reported)

Nov 10, 2015

2. SEC Identification Number

31171

3. BIR Tax Identification No.

000-168-801

4. Exact name of issuer as specified in its charter

PETRON CORPORATION

5. Province, country or other jurisdiction of incorporation Philippines

- 6. Industry Classification Code(SEC Use Only)
- 7. Address of principal office

San Miguel Head Office Complex, 40 San Miguel Avenue, Mandaluyong City Postal Code

1550

8. Issuer's telephone number, including area code

(63 2) 886-3888, 884-9200

9. Former name or former address, if changed since last report

N/A

10. Securities registered pursuant to Sections 8 and 12 of the SRC or Sections 4 and 8 of the RSA

| Title of Each Class | Number of Shares of Common Stock Outstanding and Amount of Debt Outstanding |
|--|---|
| COMMON (PCOR) | 9,375,104,497 |
| PREFERRED SERIES 2A (PRF2A) | 7,122,320 |
| PREFERRED SERIES 2B (PRF2B) | 2,877,680 |
| TOTAL DEBT AS OF DECEMBER 31, 2014 (IN MILLIONS) | 277,632 |

11. Indicate the item numbers reported herein

Item 9.

The Exchange does not warrant and holds no responsibility for the veracity of the facts and representations contained in all corporate disclosures, including financial reports. All data contained herein are prepared and submitted by the disclosing party to the Exchange, and are disseminated solely for purposes of information. Any questions on the data contained herein should be addressed directly to the Corporate Information Officer of the disclosing party.



Petron Corporation PCOR

PSE Disclosure Form 4-30 - Material Information/Transactions
References: SRC Rule 17 (SEC Form 17-C) and
Sections 4.1 and 4.4 of the Revised Disclosure Rules

Subject of the Disclosure

Materials for the Investors' Briefing for 2015 September-YTD Results of San Miguel Group

Background/Description of the Disclosure

Materials for the Investors' Briefing for 2015 September-YTD Results of San Miguel Group

Other Relevant Information

Please see attached letter dated November 10, 2015

Filed on behalf by:

| | Name | Jhoanna Jasmine Javier-Elacio |
|---|-------------|---|
| l | Designation | Legal Manager and Assistant Corporate Secretary |
| П | | |



November 10, 2015

PHILIPPINE STOCK EXCHANGE, INC.

Disclosure Department 3rd Floor, Philippine Stock Exchange Center Ayala Triangle, Ayala Avenue Makati City

Attention: Ms. Janet A. Encarnacion

Head, Disclosure Department

Subject: <u>SMC Investors' Briefing for 2015 September-YTD Results</u>

Gentlemen:

We are forwarding the materials that were distributed to the attendees at the Investors' Briefing of San Miguel Corporation ("SMC") this afternoon. The Company is among the subsidiaries of SMC reported.

Very truly yours,

JOEL ANGELO C. CRUZ VP - General Counsel & Corporate Secretary



INVESTORS' BRIEFING









2015 SEPTEMBER-YTD RESULTS

10 November 2015

SERIES "2" PREFERRED SHARES

ILIJAN POWER PLANT CASE



SAN MIGUEL CORPORATION

| IN BILLION PESOS | 2015 | 2014 | CHANGE |
|----------------------------|-------|--------------|--------|
| Net Sales | 504.5 | <i>593.5</i> | -15% |
| Income from Operations | 58.1 | 47.2 | 23% |
| Net Income excluding forex | 26.8 | 25.0 | 7% |
| EBITDA | 77.5 | 67.2 | 15% |



SAN MIGUEL BREWERY INC.

| IN MILLION PESOS | 2015 | 2014 | CHANGE |
|---------------------------|--------|--------|--------|
| Net Sales | 58,790 | 56,283 | 4% |
| Income from Operations | 15,746 | 15,270 | 3% |
| Net Income | 9,965 | 9,426 | 6% |



GINEBRA SAN MIGUEL INC.

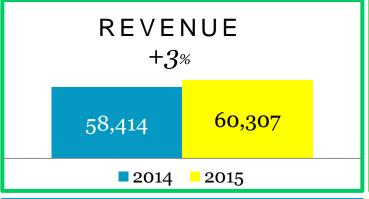
| IN MILLION PESOS | 2015 | 2014 | CHANGE |
|------------------------|--------|--------|--------|
| Net Sales | 11,487 | 10,628 | 8% |
| Income from Operations | 396 | 124 | 218% |
| Net Income | 9 | (281) | 103% |

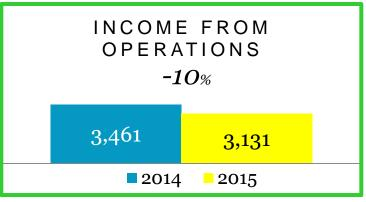


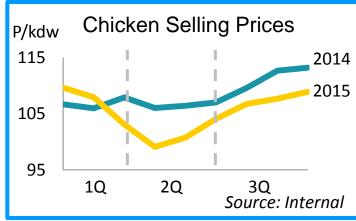
| IN MILLION PESOS | 3Q 2015 | 3Q 2014 | CHANGE | 9M 2015 | 9M 2014 | CHANGE |
|---------------------------|------------|------------|--------|------------|------------|--------|
| Net Sales | 26,093 | 25,239 | 3% | 76,601 | 74,415 | 3% |
| Income from Operations | 1,759 | 1,630 | 8% | 4,499 | 4,327 | 4% |
| Net Income | 1,091 | 979 | 11% | 2,920 | 2,722 | 7% SAN |

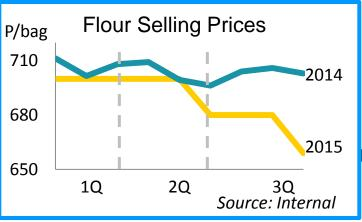
SEPTEMBER - YTD 2015

Agro-Industrial & Milling







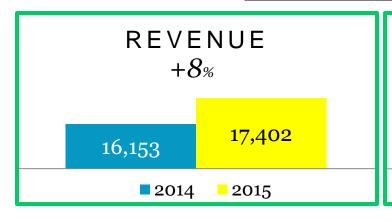


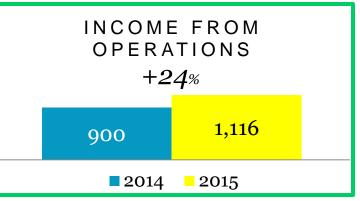
SAN

MIGÜEL

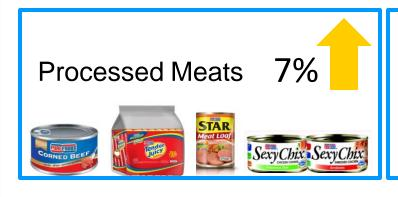
SEPTEMBER - YTD 2015

Branded Value Added





Revenue Growth

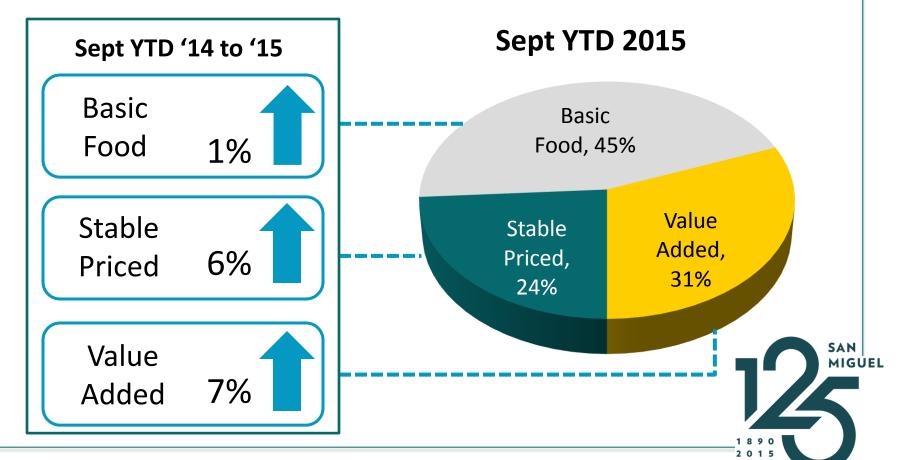




MIGÜEL

SEPTEMBER - YTD 2015

Sales Revenue Mix



| IN MILLION PESOS | As of Sept 2015 | As of Dec 2014 |
|---------------------------------------|--------------------|-------------------|
| Total Assets | 61,860 | 66,655 |
| Cash | 9,742 | 14,216 |
| Interest-bearing Debt | 7,905 | 13,245 |
| Current Ratio | 1.83x | 1.62x |
| Debt-to-Equity Ratio | 0.64x | 0.85x |
| Interest-bearing Debt to Equity Ratio | 0.21X | 0.37x |

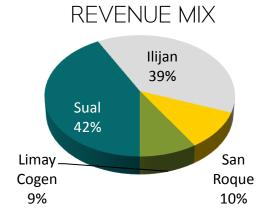
SAN MIGUEL YAMAMURA PACKAGING GROUP

| IN MILLION PESOS | 2015 | 2014 | CHANGE |
|------------------------|--------|--------|--------|
| Net Sales | 18,186 | 17,264 | 5% |
| Income from Operations | 1,709 | 1,576 | 8% |

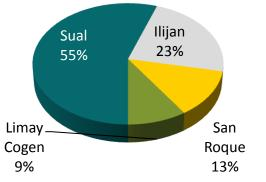


SMC GLOBAL POWER HOLDINGS CORP.

| IN MILLION PESOS | 2015 | 2014 | CHANGE | |
|------------------------|--------|--------|--------|--|
| Net Sales | 58,997 | 65,516 | -10% | |
| Income from Operations | 19,343 | 21,877 | -12% | |







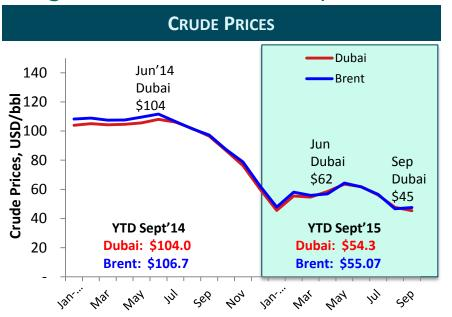


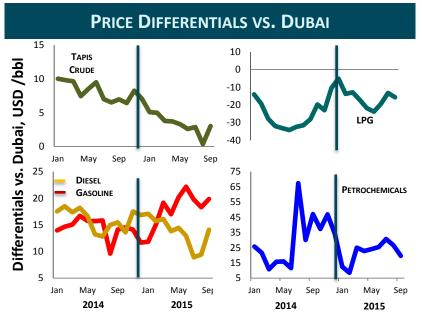
GREENFIELD POWER PROJECTS





Regional Market Developments - Prices

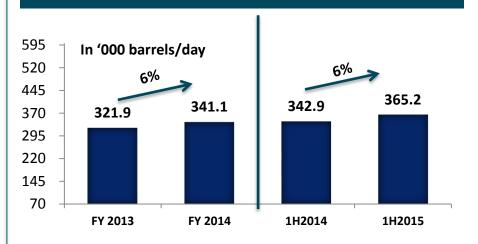




- Prolonged Period of Low Crude Prices
- Tapis, staple crude of Malaysia, Cheaper
- Gasoline & LPG Prices Healthy
- Diesel & Petchem Prices Under Pressure

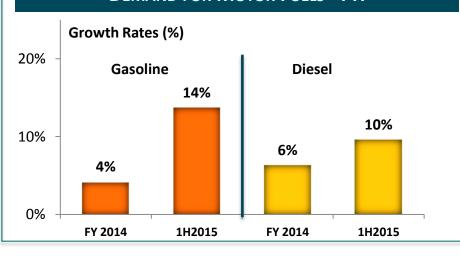
Domestic Market Developments

INDUSTRY DEMAND - PH

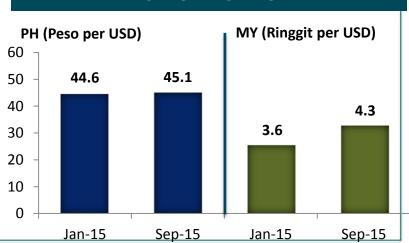


- Sustained industry growth
- Strong growth of motor fuels
- Weaker Asian currencies versus USD

DEMAND FOR MOTOR FUELS - PH

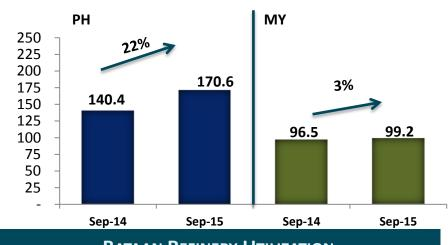


FOREIGN EXCHANGE

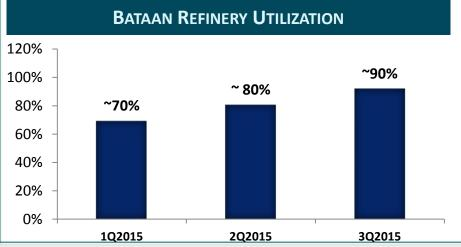


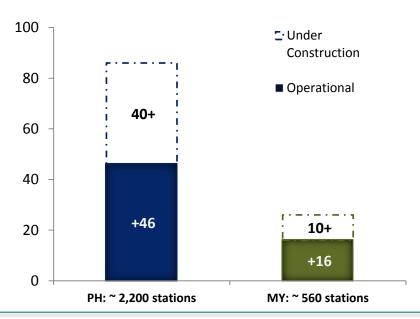
Operating Performance

SALES VOLUME PERFORMANCE ('000 BARRELS/DAY)



- Robust volume performance
- Ramp-up in RMP-2 production
- On-going Service Station Expansion





| IN MILLION PESOS | 2015 | 2014 | CHANGE |
|-----------------------------|---------|---------|--------|
| Net Sales | 278,295 | 379,540 | -27% |
| Gross Margins | 23,256 | 15,665 | 48% |
| Rate | 8.4% | 4.0% | 110% |
| Income from Operations | 13,662 | 7,148 | 91% |
| Net Income | 5,068 | 3,202 | 58% |
| Volume (in million barrels) | 73.6 | 64.7 | 14% |
| | | | SAN |

SAN MIGUEL HOLDINGS CORP. - INFRASTRUCTURE

| IN MILLION PESOS | 2015 | 2014 | CHANGE |
|-------------------------------------|---------|---------|--------|
| Net Sales* | 10,954 | 9,355 | 17% |
| Income from Operations* | 6,411 | 5,462 | 17% |
| Traffic Volume (no. of vehicles) | | | |
| SLEX | 269,726 | 242,945 | 11% |
| SKYWAY STAGES 1 AND 2 | 238,608 | 225,259 | 6% |
| STAR TOLLWAYS | 39,228 | 32,164 | 22% |
| TPLEX | 11,901 | 7,825 | 52% |
| | | | 64 |

^{*}Infrastructure tolling revenues consolidated in SMC group for the first nine months 2015 was P9.0 billion and operating income was about P5.1 billion, given consolidation of SLEX and Skyway Stages 1 and 2 only started in March.



SAN MIGUEL HOLDINGS CORP. - INFRASTRUCTURE

NAIA Expressway





Skyway Stage 3

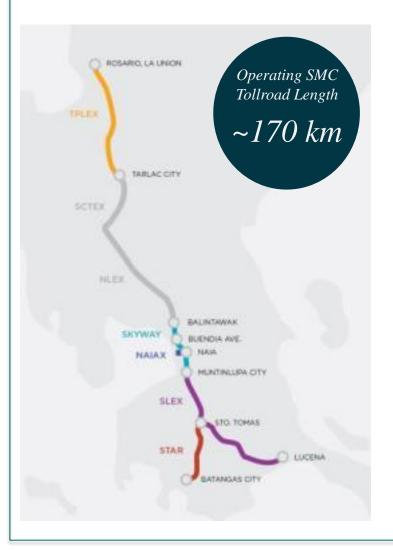


Boracay Airport





SAN MIGUEL HOLDINGS CORP.-INFRASTRUCTURE



 88.85 km
 TPLEX

 93.71 km
 SLEX

 44.41 km
 SKYWAY

41.90 km STAR TOLLWAY

5.40 km **NAIA**x

SMC FINANCIAL POSITION

| IN BILLION PESOS | Sep 2015 | Dec 2014 |
|---------------------------------------|----------|-----------|
| Total Assets | 1,237 | 1,217 |
| Cash | 195 | 259 |
| Interest-bearing Debt | 516 | 483 |
| Current Ratio | 1.38x | 1.52x |
| Total Liabilities to Equity Ratio | 2.24x | 2.12x |
| Interest-bearing Debt to Equity Ratio | 1.35x | 1.24X SAI |
| Net-Debt-to-EBITDA | 2.81x | 2.36x |



THANK YOU

Visit our websites:

San Miguel Corporation www.sanmiguel.com.ph

San Miguel Brewery Inc. www.sanmiguelbrewery.com.ph

Ginebra San Miguel Inc. www.ginebrasanmiguel.com

San Miguel Pure Foods Co. Inc. www.sanmiguelpurefoods.com

Petron Corporation www.petron.com

Contact us:

SMC Investor Relations +632 632 3752 / +632 632 3422